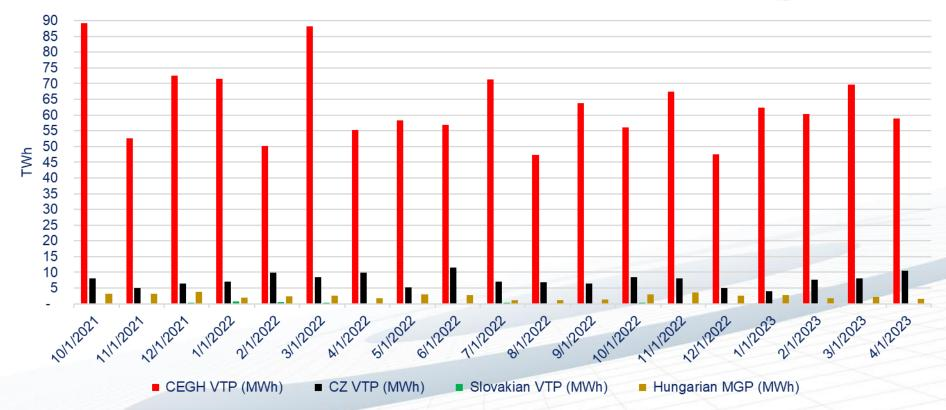
EEX CEGH Futures Contract Prices by Publication Date and Spot Delivery Prices CEGH Maturity ● Day-ahead / Weekend ● Month +1 ● Quarter +1 ● Season +1 ● Calendar +1 04/May/2023 39.820 37.694 Month +1 Quarter +1 56.170 57.157 Season +1 Calendar +1 **EUR/MWh** May 2022 Jul 2022 Sep 2022 Nov 2022 Jan 2023 Mar 2023 May 2023

Total CEE Volumes

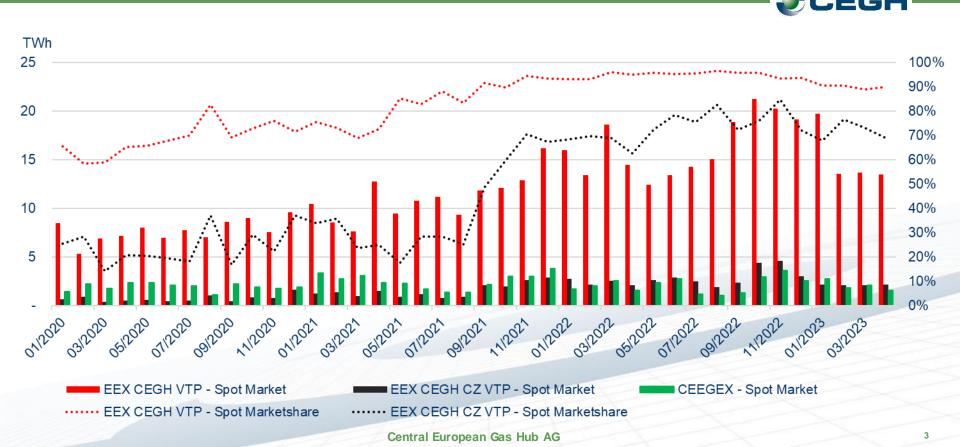
AT - CZ - HU - SK





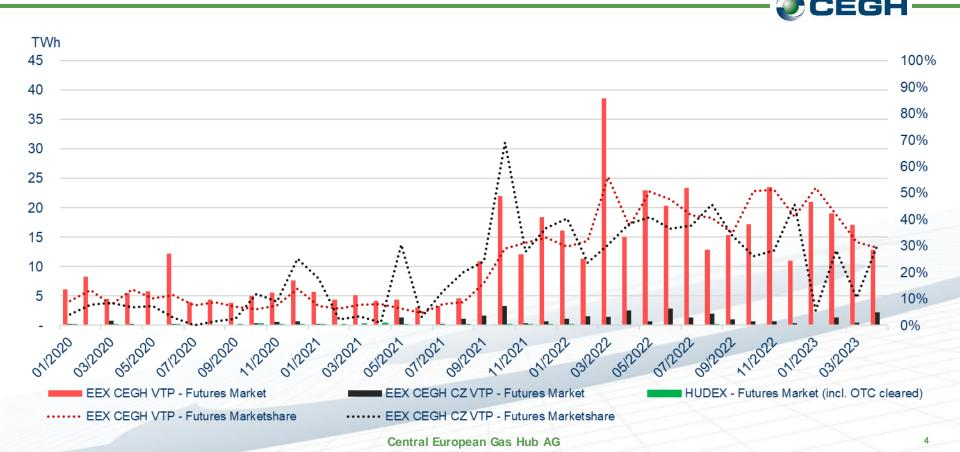
Benchmark Exchange Spot Volumes

AT - CZ - HU



Benchmark Exchange Futures Volumes

AT - CZ - HU



Summary of current situation in CEE



Need for clearing: Shift from OTC → Exchange trading

Volatile & high priced environment

Limited volumes for trading available

Increased monetary pressure on suppliers & traders

Stagnating nominated VTP volumes

CEGH remains dominant VTP in CEE